**Goulds Pumps** 



# Goulds 3700

ISO 13709 2nd Edition/API 610 11th Edition Single-Stage, Overhung (API OH-2) Process Pump





Engineered for life

4 rue Lavoisier . ZA Lavoisier . 95223 HERBLAY CEDEX Tel. : 01.39.97.65.10 / Fax. : 01.39.97.68.48 Demande de prix / e-mail : service-commercial@motralec.com WWW.motralec.com

# A Leader in API Engineered Pump Package Solutions...

## Proven API Leadership

- ITT Goulds Pumps is a proven leader in API Pumps
- Over 18,000 units installed
- Over 15,500 OH2/OH3's
- Over 2,500 BB1/BB2/BB3 pumps
- 50+ years of API expertise
- Participating member on API 610 and API 682 committees

## Family of API Pumps

ITT Goulds Pumps has a family of proven API pumps

- Overhung pumps
- Single and two-stage between-bearing pumps
- Multi-stage between-bearing pumps
- Vertical, double casing pumps
- Specialty pumps

## Global Coverage

ITT Goulds Pumps has the global coverage needed to serve multi-national companies in any region.

## Industry Leading Hydraulic Coverage

- With 99 hydraulic combinations we can offer more hydraulic fits to meet your process needs.
- Better hydraulic fits can mean improved efficiency and long-term reliability and parts life.





## 4600 Horsepower Testing Capability

- Our expanded test facility can test your pump in the most demanding of conditions.
- Testing at rated speeds is critical to assess the impact of dynamic conditions including vibration.

## **API Engineering Expertise**

- We are experts in packaging engineered pumps that meet your demanding applications — with true conformance to the latest API specifications.
- We have extensive experience in nearly every type of driver, bearing, seal, piping configuration, nozzle configuration, flange and baseplate designs to meet your application needs.
- ITT is a world leader in technology and engineering including hydraulics, materials science, mechanical design, and fluid dynamics.

## **Broad Applications**

- Petroleum refining, production, and distribution
- Petrochemical and demanding chemical processing
- High temperature applications including boiler circulation
- General industrial requiring high temperature or high pressures



#### End Suction API-610/ISO 13709 Process Pump

- Designed for optimum reliability
- State-of-the-art mechanical design features
- 48 casing sizes-choice of impellers with most casings.



Model 3700 on high temperature service at a U.S. Gulf Coast refinery.



High-pressure (1100 psi) customized pump.

# Goulds 3700

## High Temperature and Pressure Process Pumps that Meet or Exceed ISO 13709 and API 610 11th Edition

Safety, reliability, and versatility are the key words for our end-suction, centerline mounted, overhung (OH-2) API 610 process pump.

## Safety and Reliability

We provide engineered solutions with true conformance to the latest API specifications including the stringent emissions containment per API 682.

The result is a safe and rugged overhung API process pump designed for a 20-year life.

## Versatility

- Capacity to 6500 GPM (1475 m3/h)
- Total Dynamic Head to 1200 feet (360 m)
- Temperature to 800°F (427°C)
- Pressure vacuum to 870 PSIG (60 kg/cm<sup>2</sup>)

**Materials:** Available in a wide range of materials including all API 610 constructions and custom application needs.

**Engineered Hydraulics:** An industry leading 99 hydraulic combinations to better match your process for efficiency and reliability. Custom hydraulics are available.


**Engineered Packaging** with a wide range of drivers, seals, piping, nozzle configurations, flanges, baseplates, and QC testing.

## Services

Column Reflux Column Bottoms Column Charge Injection Fuel Blending Offsite Hydrocarbon Transfer Hot Oil Reboiler Reactor Feed Tower Bottoms Heavy Gas Oil Stabilizer Overhead Stripper Overhead Heat Transfer Slop Gas Oil Scrubber Circulation

## Goulds 3700

# Standard Features for Optimum Reliability



## Proven API-610/ISO 13709 Nozzle Load Design

Rugged casing and baseplate/pedestal support system provides flange loading capability exceeding API-610/ISO 13709 requirements without the use of a bearing frame support.

## Full Flange Rating Pressure Capability

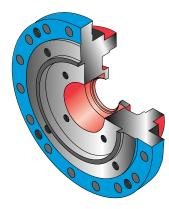
All pumps designed to operate at 2 pole running speeds have casings designed for the full pressure capability of a 300 RF flange.

## Spiral Wound Casing Gasket

Casing to cover joint sealed with a spiral wound, controlled compression gasket required by API-610. Provides positive sealing up to the maximum design pressure and temperature.

## API-610/ISO 13709 Seal Chamber

Designed to provide ideal seal environment for specified sealing arrangements. Full conformance with standardized dimensional requirements of API-610/ISO 13709. Accepts full range of API 682/ISO 21049 mechanical seals. Interchangeable with Model 3910.

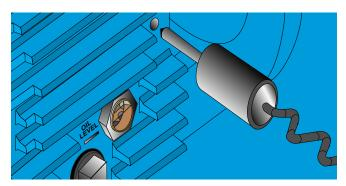


## Performance Options Multiple Impellers

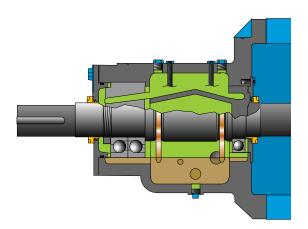
Meet specific user operating requirements. Available for most pump sizes.



# Improved Bearing Environment



- Bearing frame fins provide optimum heat dissipation.
- Condition monitoring sites allow easy and consistent monitoring of temperature and vibration. Provision for instrumentation mounting per API-670 available.
- Large oil sight glass allows viewing condition and level of oil, critical for bearing life.

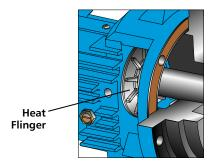


- Extra large oil sump provides cooler running bearings.
- Proven channeled oil lubrication system assures flow-thru of cooled oil to thrust and radial bearings.
- Standard dual oil rings, positively located, provide oil flow to channeled oil lubrication system and prevent oil foaming.

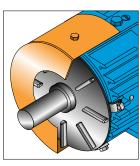
# **Optional Features for Application Flexibility**

## Goulds offers users a range of options to meet specific plant and process requirements.

### High Temperature Capability For high temperature applications, these options are available.



Heat Flinger Heat flinger dissipates shaft-conducted heat and circulates air to reduce heat build-up.



### Air Cooling High capacity fan and shroud mounted on power end effectively reduce bearing frame temperature for cooler running bearings without using cooling water.

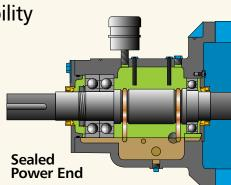


Water Cooling Finned cooler for maintaining oil/bearing temperature. Corrosion resistant material.

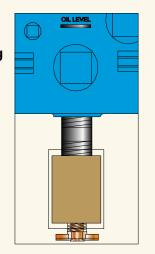
## Lubrication Flexibility

# Oil Mist Lubrication System

Connections for pure or purge oil mist lubrication can be provided for immediate use or future requirements.



Designed with magnetic end face seals and expansion chamber to prevent contaminants from entering the power end. Lubricant Sight Glass and Sampling Bottle For visual inspection and sampling of oil.



## **Baseplate Options**

### Extra Wide Baseplate

Provided for seal systems with auxiliary components to improve maintenance access.

### **Heavy Duty Pedestal**

Unique trapezoidal design provides superior resistance to deflections from flange loads.

### **Top Suction Nozzle**

This option reduces space requirements and installation costs for unique applications.

### **Inducer Option**

Under certain conditions, reduction in NPHSR can be provided with an axial flow inducer.

### **Coke Crusher Option**

Allows coke particles to be easily pumped by crushing coke with a cutter screw.



Inducer Option



# Model 3700 ISO 13709/API-610

# Process Pumps

Design Features for Wide Range of High Temperature/ High Pressure Services

TANGENTIAL DISCHARGE \_\_\_\_\_\_ Design maximizes hydraulic efficiency.

#### CONFINED CONTROLLED COMPRESSION GASKET

Spiral wound gasket assures positive sealing with no chance of misalignment.

#### RENEWABLE WEAR RINGS STANDARD ALL SIZES

Positively locked and set screwed. Front and rear rings control seal chamber flows and pressures. Optional non-metallic rings for improved efficiency.

### **IMPELLER** -

Multiple closed impellers for most casings to meet specific hydraulic requirements. Balanced to stringent requirements of API-610/ISO 13709. Low flow pumps utilize an open impeller design.

### NOZZLE LOAD CAPABILITY -

Casing/baseplate design optimized to exceed toughest API/ISO nozzle load criteria.

### FABRICATED BASEPLATE

Enlarged drain connection to prevent buildup of debris. All joints are continuously welded. Extra width sizes available to ease maintenance of seal systems.

### BONUS INTERCHANGEABILITY

Bearing frame, seal chamber, bearings, shaft, mechanical seal, impeller and wear rings completely interchangeable with Goulds Model 3910 bearing frame in-line process pumps. Entire back pull-out assembly interchangeable with Model 3710.

#### - RIGID, HEAVY DUTY SHAFT

Minimizes shaft deflection, maximizes bearing and mechanical seal life.

#### LABYRINTH OIL SEALS

Labyrinth seal design prevents oil from leaking out and contaminants from intruding. Made from nonsparking metal.

#### BEARINGS

Duplex 40° angular contact thrust bearings and deep-groove (Conrad) radial bearings sized for minimum three (3) year bearing life under most severe operating conditions. Exceeds API-610/ ISO 13709 requirements.

#### HEAVY DUTY BEARING FRAME

Piloted and metal-to-metal fits assure runouts and concentricities well within limits specified in API-610/ISO 13709. Large oil sump capacity. Cast fins enhance cooling.

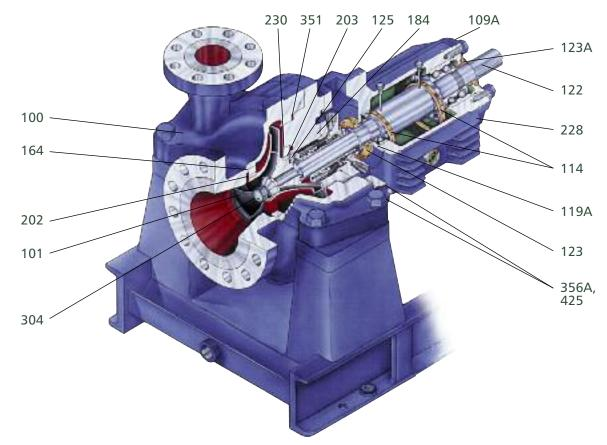
### LUBRICATION SYSTEM

Proven, engineered ring-oiled flow-thru bearing lubrication optimizes MTBPM.

#### API 682 SEAL CHAMBER

Enlarged seal chamber fully conforms to API-610/ISO 13709 standards. Accepts wide range of API 682/ISO 21049 cartridge mechanical seals. Renewable throat bushing standard for controlled seal chamber environment.

## Sectional View

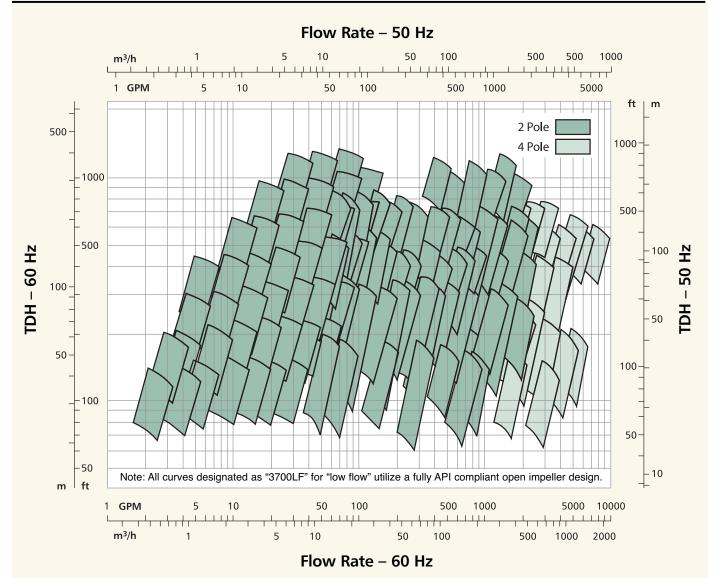


# Parts List and Materials of Construction

ltem		API-610 Material Classes					
Number	Part Name	S-4	S-6	S-8	C-6	A-8	
100	Casing	Carbon Steel			12% Chrome	316L SS	
101	Impeller	Carbon Steel	12% Chrome	316L SS	12% Chrome	316L SS	
109A	Bearing End Cover - Outboard	Carbon Steel					
114	Oil Ring	Bronze					
119A	Bearing End Cover - Inboard	Carbon Steel					
122	Shaft	AISI 4140 *		316L SS	410 SS	316L SS	
123	Labyrinth Seal - Inboard	Bronze/Viton					
123A	Labyrinth Seal - Outboard	Bronze/Viton					
125	Throat Bushing	Cast Iron	410 SS	316L SS	410 SS	316L SS	
164	Wear Ring - Casing	Cast Iron	12% Chrome	316L SS	12% Chrome	316L SS	
184	Seal Chamber Cover	Carbon Steel			12% Chrome	316L SS	
202, 203	Wear Rings - Impeller	Cast Iron	12% Chrome	Nitronic 60	12% Chrome	Nitronic 60	
228	Bearing Frame	Carbon Steel					
230	Wear Ring - Seal Chamber Cover	Cast Iron	12% Chrome	316L SS	12% Chrome	316L SS	
304	Impeller Nut	Steel	Steel 316 SS				
351	Casing Gasket	Spiral Wound 316 SS					
353, 355	Gland Studs and Nuts	AISI 4140					
356A, 425	Casing Studs and Nuts	AISI 4140					

\* 410 SS on S-6 when temperature exceeds 350° F (175°C). All other API materials of construction are available.

# Hydraulic Coverage





**Typical 3700 Installation** 



## Upgrade Your Older Style API Process Pump



Need an economical alternative to high maintenance costs? Goulds PRO Services<sup>®</sup> Centers are experienced with reconditioning all types of pumps and rotating equipment, restoring equipment to original specification.

Users continually utilize PRO Services Centers for economical repair versus replacement, decreased downtime, reduced inventory of replacement parts, and the advantage of updated engineering technology.

### **Benefits:**

Years of experience allow PRO Services Centers to easily handle any rotating equipment including pumps, drivers, gear boxes, centrifuges, blowers, fans, and compressors.

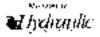
- Quality rebuilds/repairs ensure maximum reliability from your rotating equipment.
- One-year warranty on all rebuilds/repairs.
- Upgrade old designs to latest technology to maximize reliability.

Your local PRO Services Center offers solutions to lowering Total Cost of Ownership of your pumping systems. This can be achieved by upgrading your older style API process pumps to today's high performance API standard.

The question of whether to Replace or Upgrade your existing equipment is a challenge faced by most end users today. When casing, piping, and foundation are in good shape, upgrading your existing pump to comply with current API standards usually is economically attractive compared to new pump installation. By exploring all options, a better decision can be made.



Upgrades may involve hydraulic modifications, drop in replacements, and/or power end conversions. PRO Services Centers are experienced with all pump manufacturers.





%) "'%\$% (%",\$%"&''#" %) !%",%)

% ') #" '#" #"'#%" # #' (& (% ", & & ", &'! & & & " " % \$ % & % " "

") "#%, " !"' \$ !" ' + " "'" " "!"' # "% ' "'""

% " & '# %, % " %&#" ( ',

%)

& ' ( %%#(" ! % " , %) -# (%&, ,& \* " ', %'









# PROSMART Predictive Monitoring Saves Money and Down Time

The **ProSmart** predictive condition monitoring system enables you to IDENTIFY and SOLVE problems before they impact production.


ProSmart collects and analyzes machine health every 5 seconds, automatically notifying you of changing conditions. Resources are optimized and maintenance activities are PLANNED — not REACTIVE.

A wireless architecture reduces installation costs and complexity. A web-based client eliminates software installation and maintenance costs and also enables multi-site management.

Approved for Class I, Division 2 hazardous areas.



## A Leader in API Engineered Pump Package Solutions



🔶 ітт

4 rue Lavoisier . ZA Lavoisier . 95223 HERBLAY CEDEX Tel. : 01.39.97.65.10 / Fax. : 01.39.97.68.48 Demande de prix / e-mail : service-commercial@motralec.com www.motralec.com